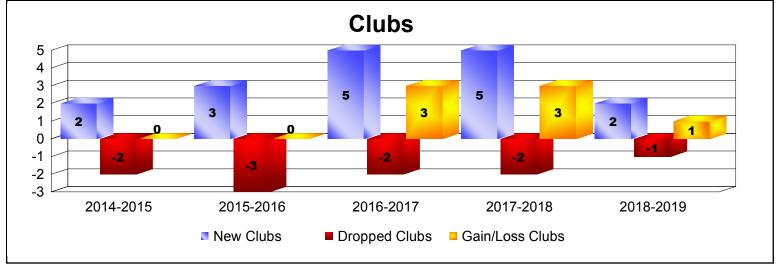
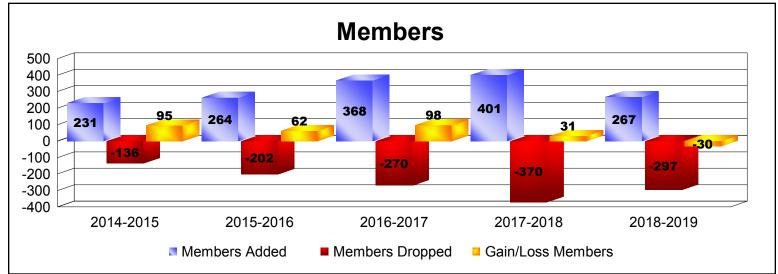
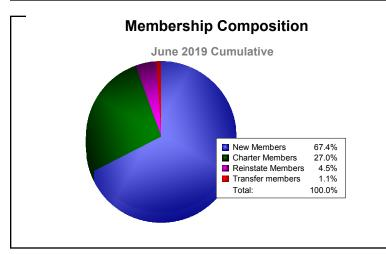
District 4 L3

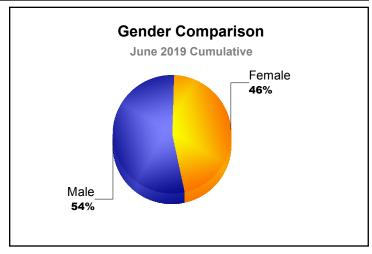
As of June 2019 Cumulative

Year	New Clubs	Dropped Clubs	Gain/ Loss Clubs	New Members	Charter Members	Reinstate Members	Transfer Members	Total Member Added	Total Members Dropped	Gain/ Loss Members
2014-2015	2	-2	0	159	61	10	1	231	-136	95
2015-2016	3	-3	0	162	90	3	9	264	-202	62
2016-2017	5	-2	3	218	126	13	11	368	-270	98
2017-2018	5	-2	3	228	152	12	9	401	-370	31
2018-2019	2	-1	1	180	72	12	3	267	-297	-30
Average	3	-2	1	189	100	10	7	306	-255	51









MBR0065 Page 1 of 1 10/3/2019 3:06:43PM